
How To Write Your Essay In Half The Time: Revolutionizing Your Academic Success

Chapter 1: The Tyranny of Time

As a student, time is often your most precious commodity. Between classes, assignments, extracurricular activities, and a social life, it can feel like there's never enough time to get everything done, especially when it comes to writing essays.

But what if you could cut your essay writing time in half without sacrificing quality? That's exactly what this book is going to teach you. By following the tips and techniques outlined in this guide, you'll learn how to plan, write, and revise your essays more efficiently, freeing up your time to focus on other things you enjoy.



How to Write Your Essay In Half the Time: ...And Still

| Get an A by Richard Glenn | |
|--------------------------------|-------------|
| ★ ★ ★ ★ ★ 4. | 7 out of 5 |
| Language | : English |
| File size | : 227 KB |
| Text-to-Speech | : Enabled |
| Screen Reader | : Supported |
| Enhanced typesetting : Enabled | |
| Word Wise | : Enabled |
| Print length | : 57 pages |
| Lending | : Enabled |
| | |



Chapter 2: Planning Your Essay

The first step to writing an essay in half the time is to plan your essay carefully. This means breaking down your essay topic into smaller, more manageable chunks.

Once you have a good understanding of your topic, you can start to develop your thesis statement. Your thesis statement is the central argument of your essay, and it should be specific and debatable.

With your thesis statement in place, you can start to develop an outline for your essay. Your outline should include a brief overview of each paragraph, as well as a list of the key points you want to make in each paragraph.

Chapter 3: Writing Your Essay

Now that you have a plan for your essay, it's time to start writing. The key to writing an essay in half the time is to focus on getting your ideas down on paper quickly and efficiently.

Don't worry about making your writing perfect at this stage. Just get your ideas down on paper, and you can go back and revise them later.

One way to speed up your writing process is to use a timer. Set a timer for 15 or 20 minutes and see how much you can write in that time. You may be surprised at how much you can get done when you put your mind to it.

Chapter 4: Revising Your Essay

Once you have a draft of your essay, it's time to revise it. Revising means checking your essay for errors and making sure that your ideas are clear and well-organized.

When you revise your essay, start by reading it over for any errors in grammar, spelling, or punctuation. Once you've corrected any errors, you can start to focus on the larger structure of your essay.

Make sure that your essay flows smoothly from one paragraph to the next, and that each paragraph supports your thesis statement. You should also check to make sure that your essay has a strong and .

Chapter 5: Proofreading Your Essay

The final step in writing an essay in half the time is to proofread your essay. Proofreading means checking your essay for any final errors before you submit it.

When you proofread your essay, read it over carefully for any errors in grammar, spelling, or punctuation. You should also check to make sure that your essay is formatted correctly.

It can be helpful to have someone else proofread your essay for you. A fresh pair of eyes may be able to spot errors that you missed.

Writing an essay in half the time is possible, but it takes planning and practice. By following the tips and techniques outlined in this book, you can learn how to write essays more efficiently, freeing up your time to focus on other things you enjoy.


So what are you waiting for? Start writing your essays in half the time today!

How to Write Your Essay In Half the Time: ...And Still Get an A by Richard Glenn




| 🚖 🚖 🚖 🚖 4.7 out of 5 | | |
|----------------------|-------------|--|
| Language | : English | |
| File size | : 227 KB | |
| Text-to-Speech | : Enabled | |
| Screen Reader | : Supported | |
| Enhanced typesetting | : Enabled | |
| Word Wise | : Enabled | |
| Print length | : 57 pages | |
| Lending | : Enabled | |

DOWNLOAD E-BOOK



Unleash the Magic Within: "That's Not a Hippopotamus, Juliette Maclver"

Step into a Realm Where Anything Is Possible "That's Not a Hippopotamus, Juliette MacIver" is an extraordinary children's book that sparks the imagination...



Where Is Thumbkin? A Journey Through Beloved Children's Songs

In the realm of childhood, there exists a treasure trove of songs that have woven their way into the fabric of our collective memory. Among these...