
The Ultimate Guide to College Recruiting for Student Athletes

Are you a student athlete who dreams of playing your sport at the next level? If so, then you need to read this guide. We'll cover everything you need to know about the recruiting process, from creating a recruiting profile to negotiating the best scholarship offer.

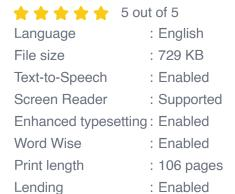
Creating a Recruiting Profile

The first step in the recruiting process is to create a recruiting profile. This profile will be used by college coaches to learn more about you as a player and as a person. Your profile should include the following information:



The Top Recruit: A Student-Athlete's Guide to Being

Recruited by John R. Gerdy





- Your name, contact information, and high school
- Your sport and position

- Your height, weight, and athletic stats
- Your academic transcript
- Your ACT or SAT scores
- Your athletic resume
- Your personal statement

Your recruiting profile is your chance to make a good first impression on college coaches. Take the time to put together a well-written and comprehensive profile that showcases your skills and abilities.

Contacting College Coaches

Once you have created a recruiting profile, you need to start contacting college coaches. You can do this by:

- Attending college camps
- Sending emails to coaches
- Calling coaches on the phone
- Visiting college campuses

When you contact college coaches, be sure to be professional and respectful. Introduce yourself, state your interest in their program, and provide them with your recruiting profile. Be prepared to answer questions about your athletic ability, your academic achievements, and your personal goals.

Evaluating College Offers

Once you start receiving offers from college coaches, you need to carefully evaluate each one. Consider the following factors when making your decision:

- The academic reputation of the school
- The athletic success of the program
- The location of the school
- The size of the school
- The cost of attendance
- The scholarship offer

It is important to remember that the recruiting process is a two-way street. You need to find a school that is a good fit for you both academically and athletically. Don't be afraid to ask questions and visit campuses before making your decision.

Negotiating the Best Scholarship Offer

Once you have decided on a school, you need to negotiate the best scholarship offer possible. This is where your recruiting profile and your negotiating skills will come in handy.

When negotiating your scholarship offer, be sure to:


- Be prepared to discuss your athletic ability and your academic achievements
- Be willing to negotiate the terms of your scholarship

Be professional and respectful

Remember, the goal is to get the best possible scholarship offer that meets your needs. Don't be afraid to walk away from a deal that doesn't meet your expectations.

The recruiting process can be a long and challenging one, but it is also an exciting one. By following the tips in this guide, you can increase your chances of getting recruited by the college of your dreams.

So what are you waiting for? Start creating your recruiting profile today!




The Top Recruit: A Student-Athlete's Guide to Being

Recruited by John R. Gerdy

tanguage : English
File size : 729 KB
Text-to-Speech : Enabled
Screen Reader : Supported
Enhanced typesetting : Enabled
Word Wise : Enabled


Print length : 106 pages Lending : Enabled





Unleash the Magic Within: "That's Not a Hippopotamus, Juliette MacIver"

Step into a Realm Where Anything Is Possible "That's Not a Hippopotamus, Juliette MacIver" is an extraordinary children's book that sparks the imagination...



Where Is Thumbkin? A Journey Through Beloved Children's Songs

In the realm of childhood, there exists a treasure trove of songs that have woven their way into the fabric of our collective memory. Among these...